

Schroder Fixed Income

Inflation, the Fed and the Bond market

October 21, 2015

Schroder Investment Management North America Inc. 875 Third Avenue, New York, NY 10022-6225 www.schroders.com/us



Agenda

I. Inflation

- Where is it?
- Are we looking at the right measures?

II. The Fed

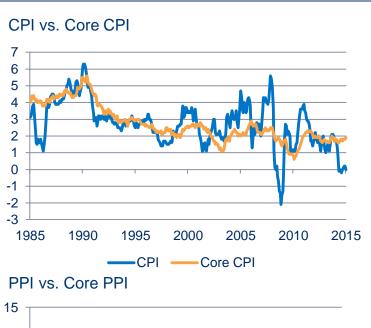
- What are they looking at?
- Do I really care?

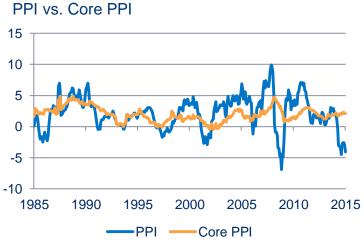
III. The Bond Market

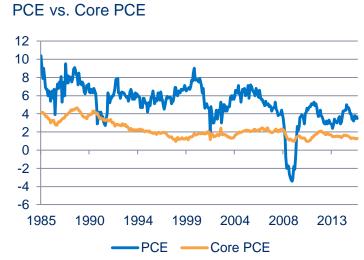
- Why are bond yields so low?
- Are we in a bond bubble?
- How do I invest?

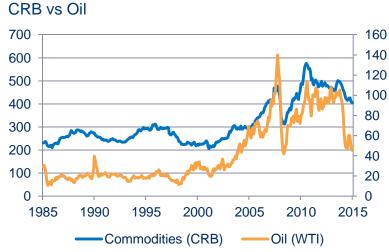
Inflation – Traditional measures

Very little signs of widespread price pressure





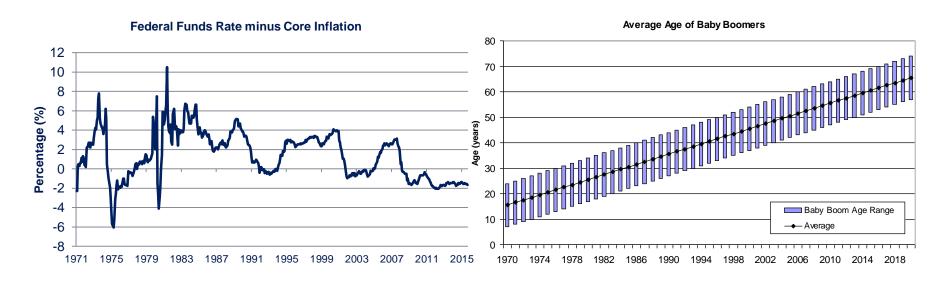




Source: Bloomberg

Inflation – Unconventional measures

Have we been looking in the right place?



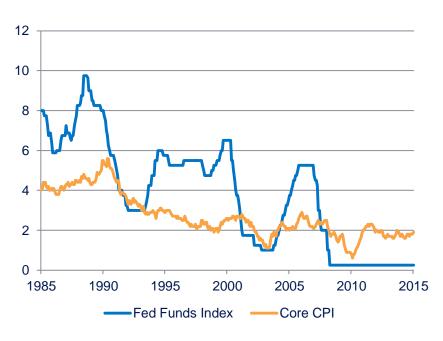
Impact of Negative REAL Interest Rates

	Negative Real Rates	Boomer Age	Price Increases	When
1	Jun 1974 – Oct 1977	20 – 23	Consumer Goods/Services	Late 1970's
II	Nov 1991 – Jan 1994	37 – 40	Stocks/Financial Assets	Late 1990's
Ш	Oct 2001 – Dec 2004	47 – 50	Housing	Mid 2000's
IV	Mar 2008 – Now	55 – 58	Healthcare/Bonds	Early 2010's

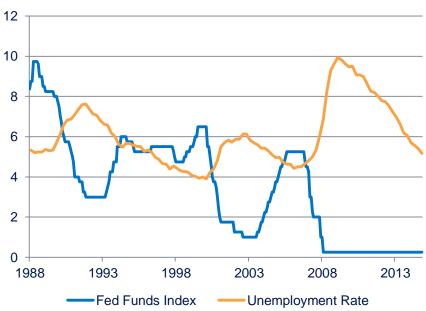
Source: Schroders

Traditional inputs

Fed Funds Rate vs. Core CPI

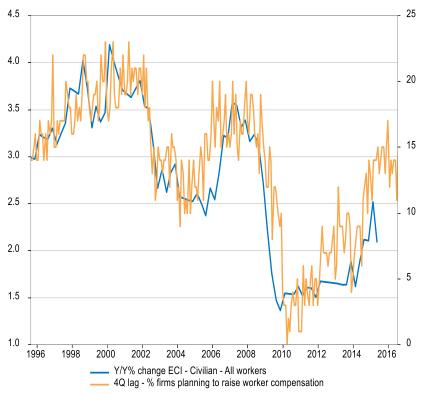


Fed Funds Rate vs. Unemployment



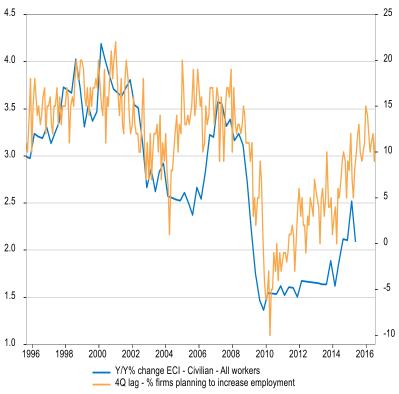
Precursors to wage acceleration

NFIB plans to raise wages



Source: Thomson Reuters Datastream, Schroders, Updated 28/08/2015

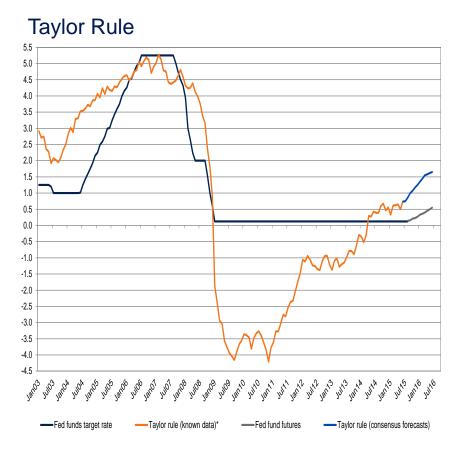
NFIB plans to increase hiring



Source: Thomson Reuters Datastream, Schroders, Updated 28/08/2015

Source: NFIB, Thompson Reuters Datastream, Schroders

A combination of optimism, fear and confusion



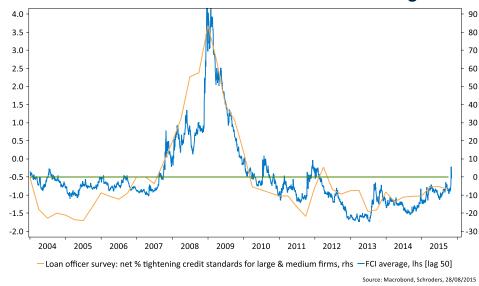
What's holding up the Fed?

- US growth has been less than normal
 - Soft CapEx
- Financial conditions have tightened
 - USD strength
 - Credit conditions
- Inflation is not widespread
 - Wages
 - Technology
- Global growth has disappointed

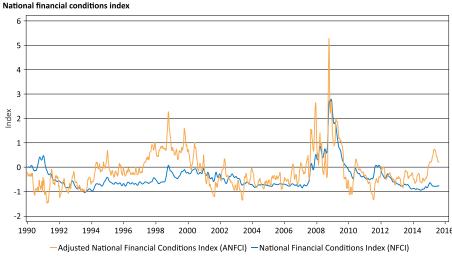
Source: Schroders. Data as of September 2015.

Tighter financial conditions weighing on their decision

Schroders' Financial Conditions Reading



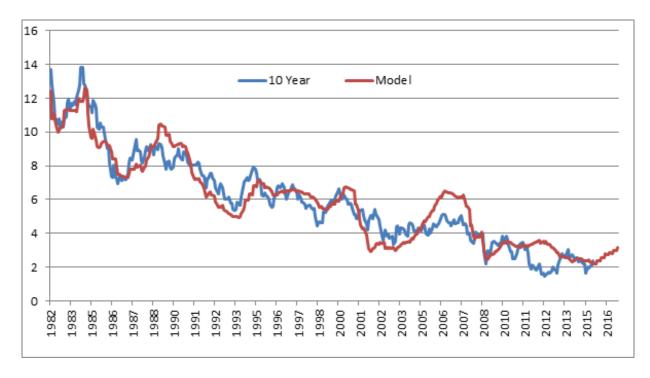
Chicago Fed Financial Conditions



Source: Macrobond, Schroders, 01/09/2015

US Bond Market - Treasury yield fair value

Why are long term yields so low?



Current model output: 2.19%, rising over time (as shown above) using the following assumptions:

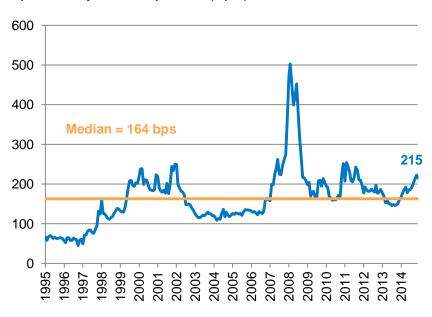
- CPI YOY continues to run at 0.2%
- FF rises a quarter of a percentage point per quarter starting in September
- · Deficit -2.4% run rate
- GDP qoq runs at 3%
- Fed balance sheet remains unchanged
- Dec 2015: 2.54 (model) vs 2.26 (forward curve)
- June 2016: 3.12 (model) vs 2.38 (forward curve)

US Bond Market - Corporate risk premium

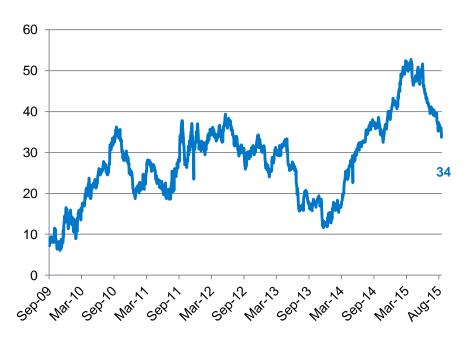
Long-maturity Investment grade corporates becoming attractive

US IG long corporate index

Option Adjusted Spread (bps)

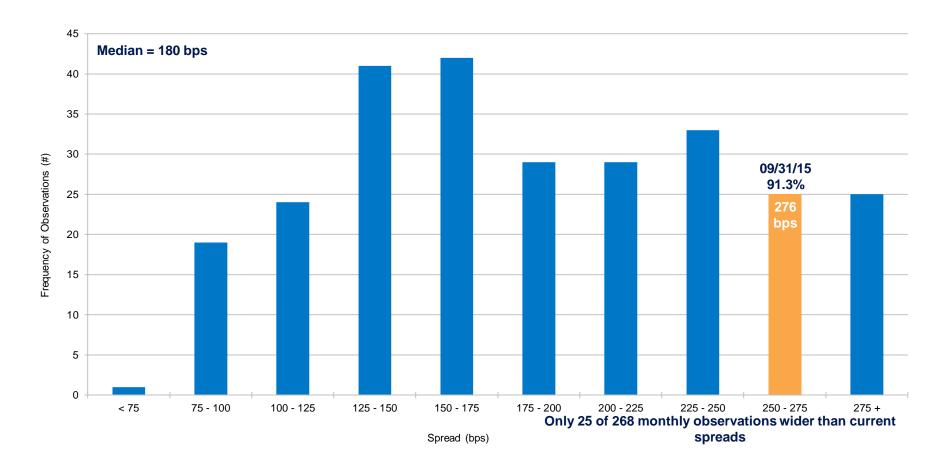


10s30s spread curve (bps)



US Bond Market - Observation of Long US BBB spreads

Since 1993, spread levels elevated despite solid US fundamentals

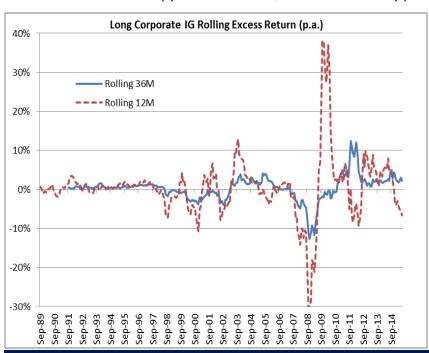


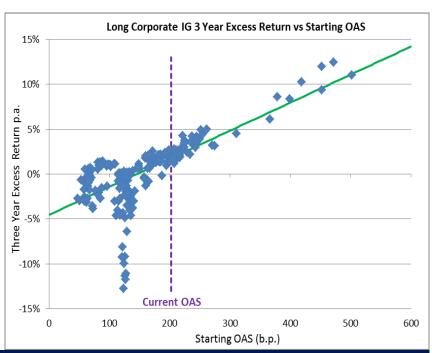
Source: Barclays; as of August 31, 2015. Sectors mentioned is for illustrative purposes only and is not a recommendation to buy or sell. The views and opinions contained in this presentation may change and there is no guarantee that any forecasts or opinions will be realized. Past performance is not a guarantee of future results. The value of an investment may go down as well as up and is not guaranteed. Please refer to the important information slide for more details.

US Bond Market - Purchase price matters

Excess returns (to treasuries) dependent on beginning risk premium

- Over medium term time periods changing OAS levels have historically driven excess returns
- As a result, starting valuations / spreads can have a large impact on realized results
- We believe this supports an active, value focused approach to credit allocation





Value focused active credit allocation has the potential to deliver index outperformance

Source: Barclays POINT, Schroders Based on Rolling 3-year periods beginning May 31, 1993 through June 2015. Index used is the Barclays Long Corporate A-rated or better Index. Actual results would vary. Past performance is no guarantee of future results. Other periods would have achieved different results. The views reflect those of the Schroder US Fixed Income investment team and are subject to change over time. Please refer to the important information section for more details.

Conclusions

Inflation

- US economic slack is gradually being used up
- Globalization and technology will prevent inflation from surging

II. The Fed

- The Fed will remove accommodation very slowly
- Slow global growth and tepid wage pressures will keep them cautious, for now

III. The Bond Market

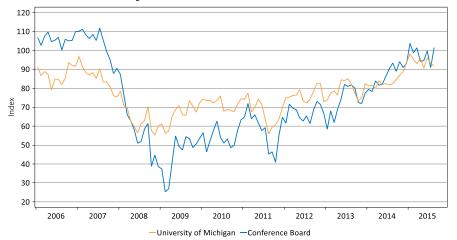
- Short term yields will move upward, slowly, along with Fed policy
- Long term yields may remain frustratingly low unless inflation picks up
- The best value is currently in mid-rated corporate bonds

Thank you!

Appendix

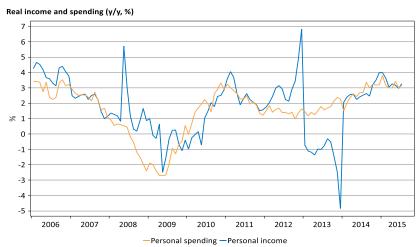
Appendix slide 1 – Consumer

Confidence survey evidence is mixed

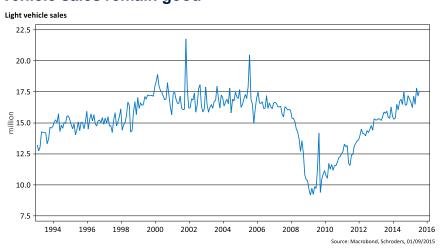


Source: Macrobond, Schroders, 01/09/2015

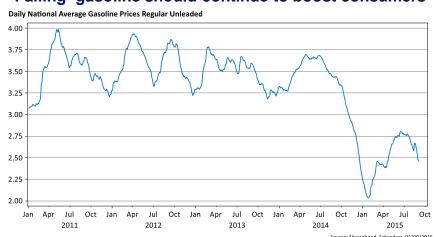
Spending on improving trend



Vehicle sales remain good

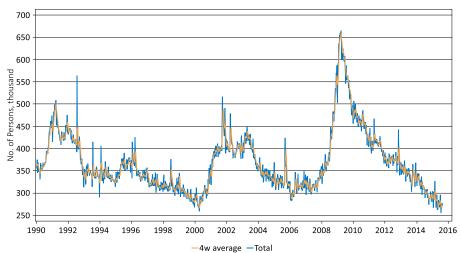


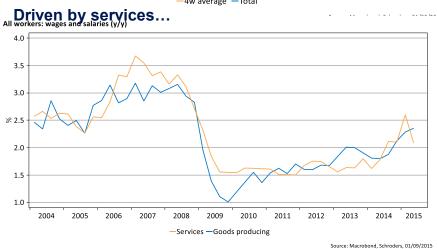
Falling gasoline should continue to boost consumers



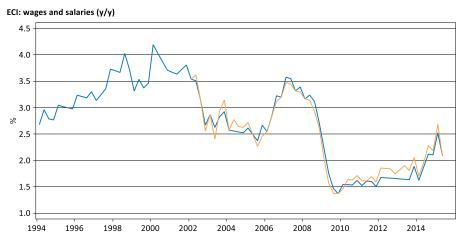
Appendix slide 2 – Labour market

Jobless claims continue to hit multi-decade lows



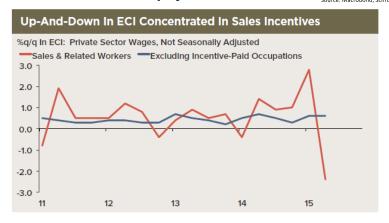


But ECI soft...



& incentive related pay

Source: Macrobond, Schroders, 01/09/2015





Important information

All investments involve risks including the risk of possible loss of principal. The market value of the portfolio may decline as a result of a number of factors, including interest rate risk, credit risk, inflation/deflation risk, mortgage and asset-backed securities risk, government securities risk, foreign investment risk, currency risk, derivatives risk, leverage risk and liquidity risk. Frequent trading of the portfolio may result in relatively high transaction costs and may result in taxable capital gains.

The views and forecasts contained herein are those of Schroders Fixed Income team and are subject to change. The information and opinions contained in this document have been obtained from sources we consider to be reliable. No responsibility can be accepted for errors of facts obtained from third parties. Reliance should not be placed on the views and information in the document when taking individual investment and/or strategic decisions. The opinions stated in this presentation include some forward-looking statements. We believe that we are basing our expectations and beliefs on reasonable assumptions within the bounds of what we currently know. There can be no assurance, however, that events will occur as we expect or believe.

This document is intended to be for information purposes only and it is not intended as promotional material in any respect. The material is not intended as an offer or solicitation for the purchase or sale of any financial instrument. The material is not intended to provide, and should not be relied on for, accounting, legal or tax advice, or investment recommendations. Information herein is believed to be reliable but Schroder Investment Management North America Inc. (SIMNA) does not warrant its completeness or accuracy. No responsibility can be accepted for errors of fact or opinion. Schroders has expressed its own views and opinions in this document and these may change. Reliance should not be placed on the views and information in the document when taking individual investment and/or strategic decisions.

Slide 11: Index Definitions

The Barclays Long Corporate Index is a broad bond market index covering the US investment-grade fixed corporate bond market. The index consists of publicly issued corporate and specified foreign debentures and secured notes. Specifically rated indices used herein reflect components of the Long Corporate Index which have been segregated based on ratings assigned by the NRSROs.

Excess Return is the difference between the per annum compound return of the relevant corporate index over the entire period. Any index referenced herein is a fully invested index that includes income and does not include any transaction costs, management fees or other costs. Within the investment-grade universe, portfolios managed by the Schroder Value investment team differ substantially from the indices presented, including with respect to the number and type of issuers and issues held, sector allocation and material characteristics. It is not possible to invest directly in an index.

Schroder Investment Management North America Inc. ("SIMNA Inc.") is an investment advisor registered with the U.S. SEC. It provides asset management products and services to clients in the U.S. and Canada including Schroder Capital Funds (Delaware), Schroder Series Trust and Schroder Global Series Trust, investment companies registered with the SEC (the "Schroder Funds"). Shares of the Schroder Funds are distributed by Schroder Fund Advisors LLC, a member of the FINRA. SIMNA Inc. and Schroder Fund Advisors LLC are indirect, wholly-owned subsidiaries of Schroders plc, a UK public company with shares listed on the London Stock Exchange.

Further information about Schroders can be found at www.schroders.com/us.

Schroder Investment Management North America Inc. 875 Third Avenue, New York, NY 10022-6225 (212) 641-3800 www.schroders.com/us

